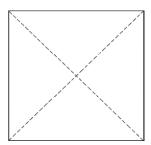
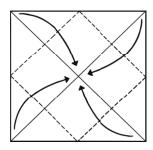
Instructions

1.



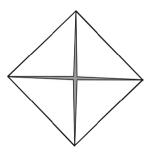
With pictures face down, fold on both diagonal lines. Unfold.

2.



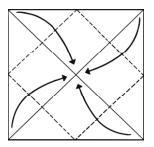
Fold all four corners to the centre.

3.



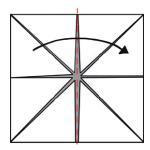
Turn paper over.

4.



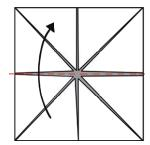
Once again, fold all corners to the centre.

5.



Fold paper in half and unfold.

6.

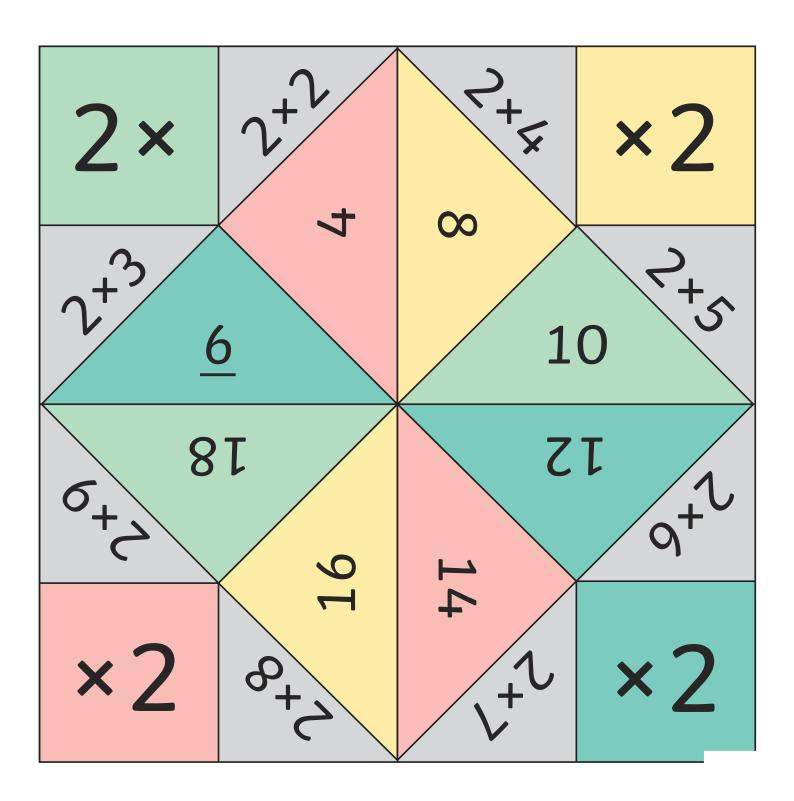


Fold in half from top to bottom. Do not unfold.

7.










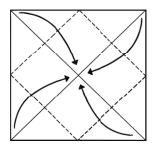
Instructions

1



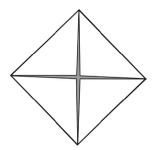
With pictures face down, fold on both diagonal lines. Unfold.

2



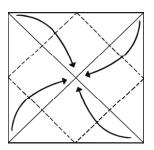
Fold all four corners to the centre.

3



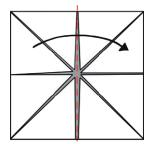
Turn paper over.

4



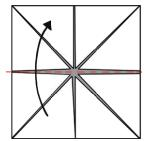
Once again, fold all corners to the centre.

(5)



Fold paper in half and unfold.

(6)

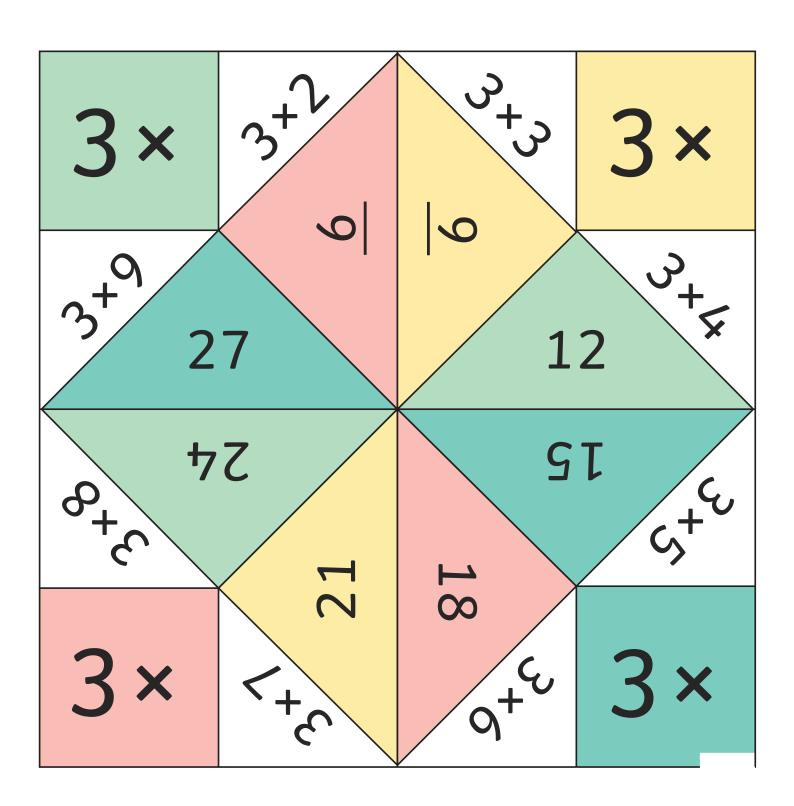


Fold in half from top to bottom. Do not unfold.

 $\widehat{7}$










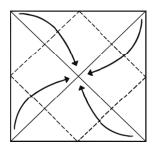
Instructions

1



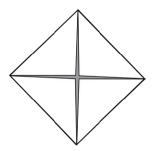
With pictures face down, fold on both diagonal lines. Unfold.

2



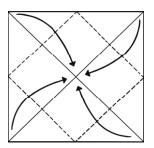
Fold all four corners to the centre.

3




Turn paper over.

4



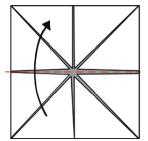
Once again, fold all corners to the centre.

(5)



Fold paper in half and unfold.

(6)

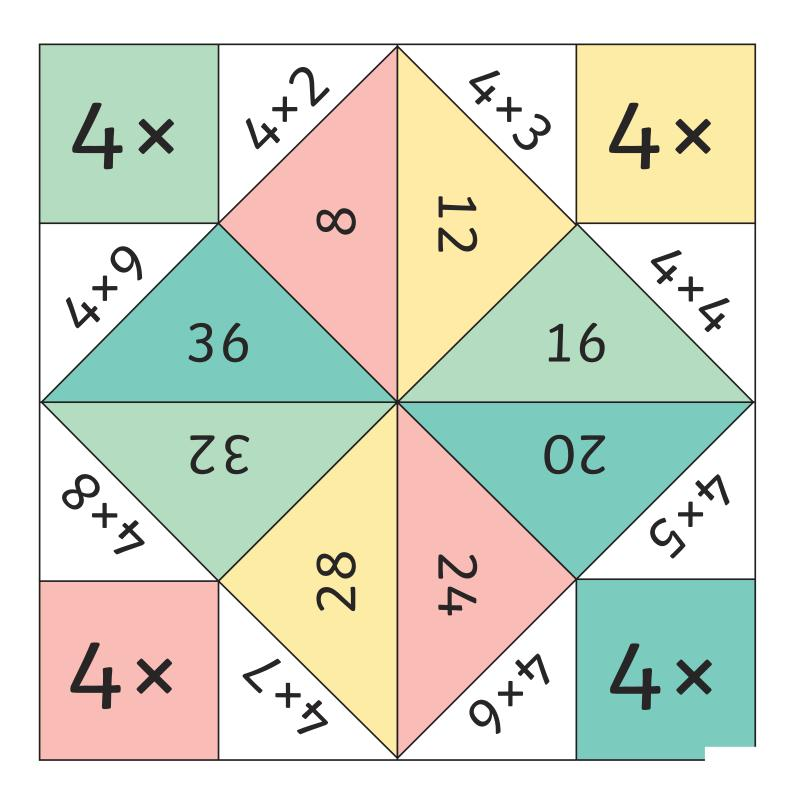


Fold in half from top to bottom. Do not unfold.

 $\widehat{7}$










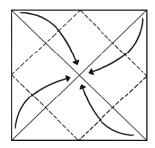
Instructions

1



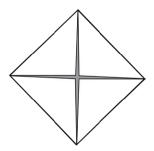
With pictures face down, fold on both diagonal lines. Unfold.

(2)




Fold all four corners to the centre.

3



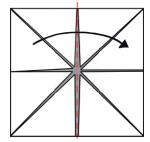
Turn paper over.

4




Once again, fold all corners to the centre.

(5)



Fold paper in half and unfold.

(6)

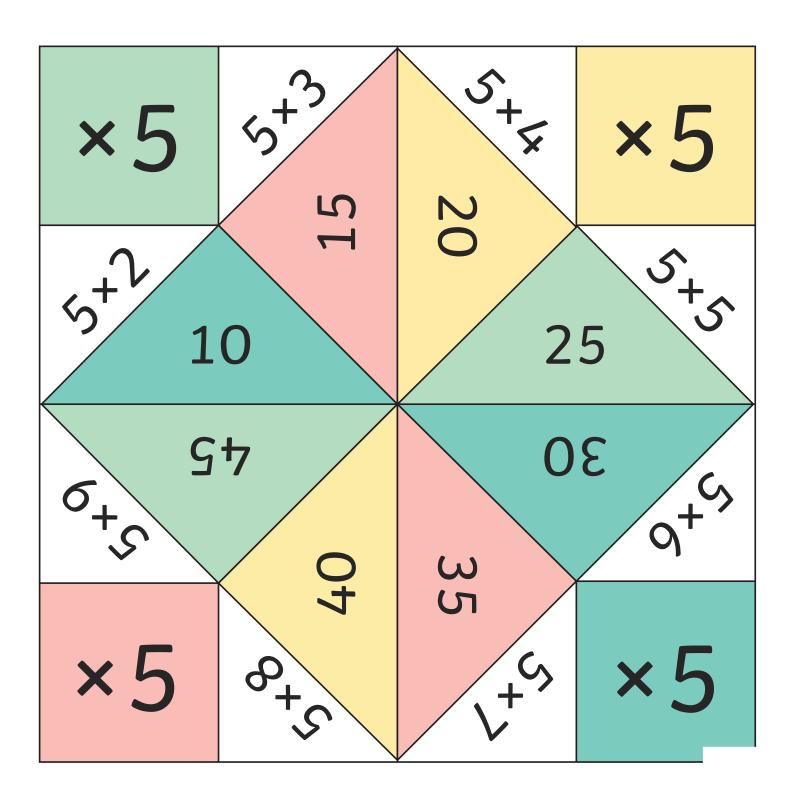


Fold in half from top to bottom. Do not unfold.

(7)










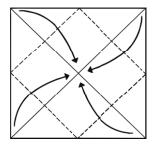
Instructions

1



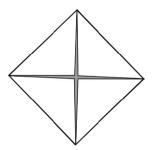
With pictures face down, fold on both diagonal lines. Unfold.

2



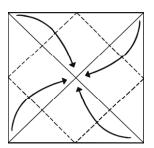
Fold all four corners to the centre.

(3)




Turn paper over.

4



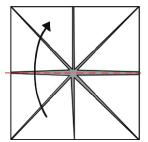
Once again, fold all corners to the centre.

(5)



Fold paper in half and unfold.

(6)

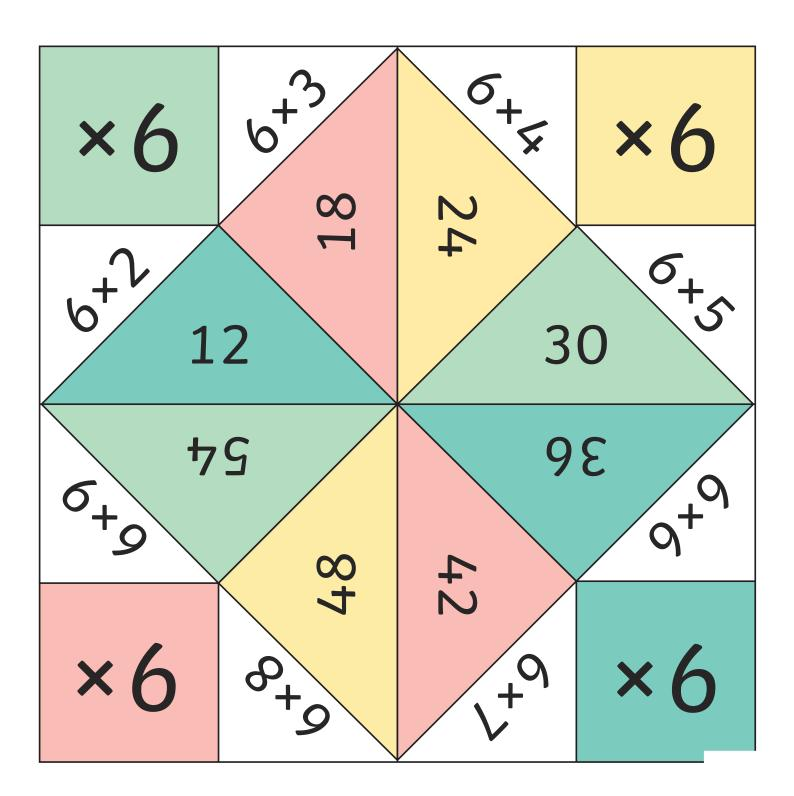


Fold in half from top to bottom. Do not unfold.

(7)











Instructions

1




With pictures face down, fold on both diagonal lines. Unfold.

2




Fold all four corners to the centre.

3



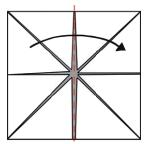
Turn paper over.

4




Once again, fold all corners to the centre.

(5)



Fold paper in half and unfold.

(6)

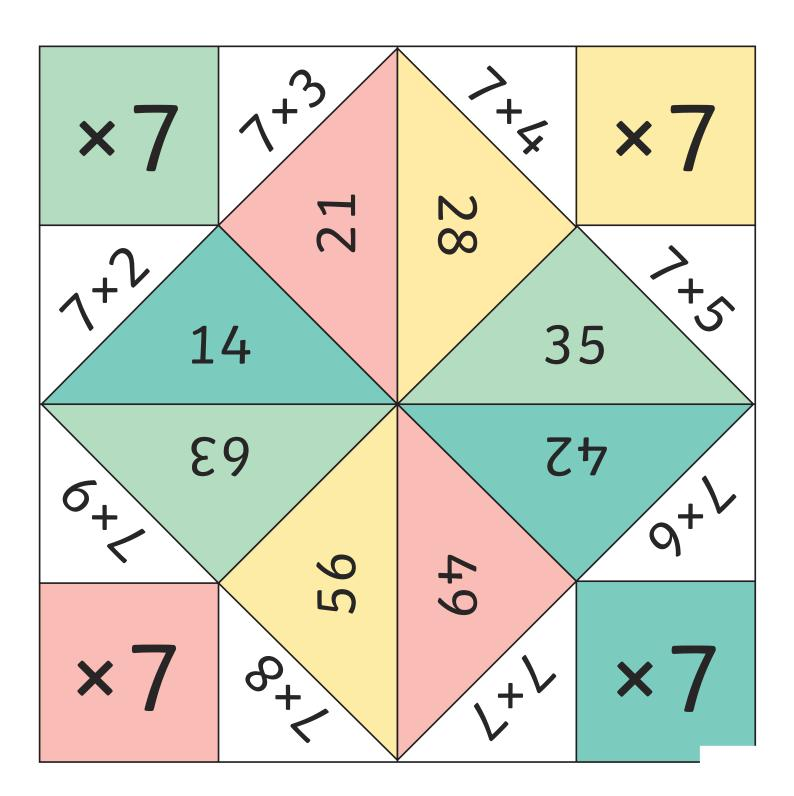


Fold in half from top to bottom. Do not unfold.

 $\widehat{7}$










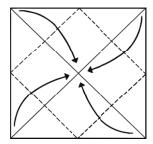
Instructions

1



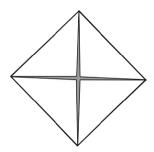
With pictures face down, fold on both diagonal lines. Unfold.

2



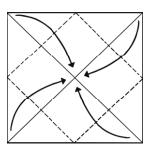
Fold all four corners to the centre.

3




Turn paper over.

4




Once again, fold all corners to the centre.

(5)



Fold paper in half and unfold.

(6)

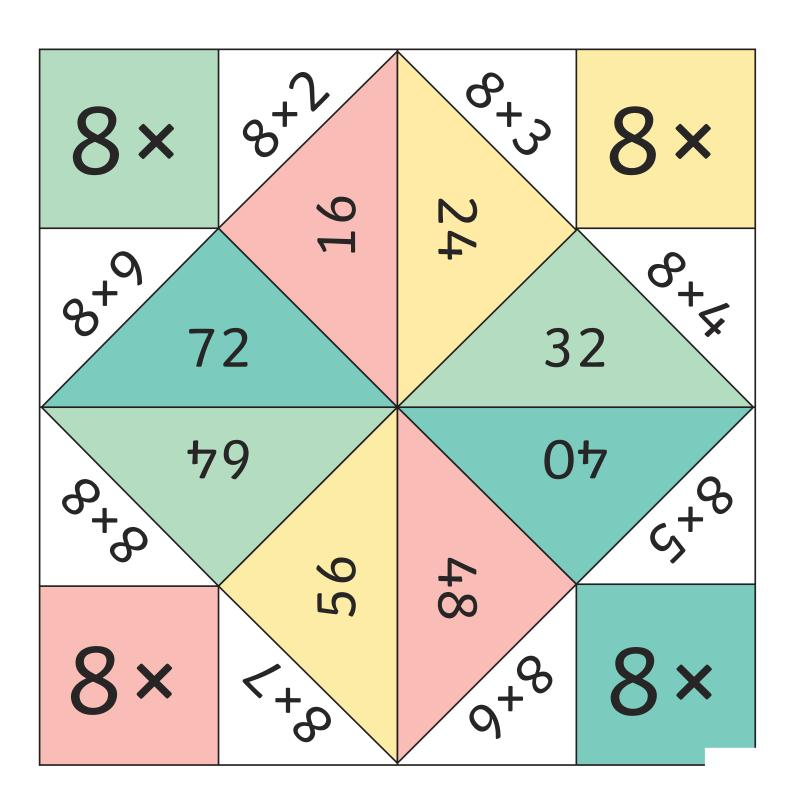


Fold in half from top to bottom. Do not unfold.

 $\widehat{7}$










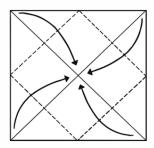
Instructions

1




With pictures face down, fold on both diagonal lines. Unfold.

2



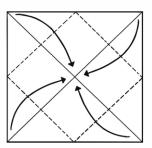
Fold all four corners to the centre.

3



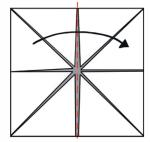
Turn paper over.

4



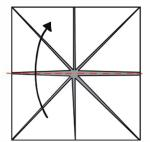
Once again, fold all corners to the centre.

(5)



Fold paper in half and unfold.

(6)

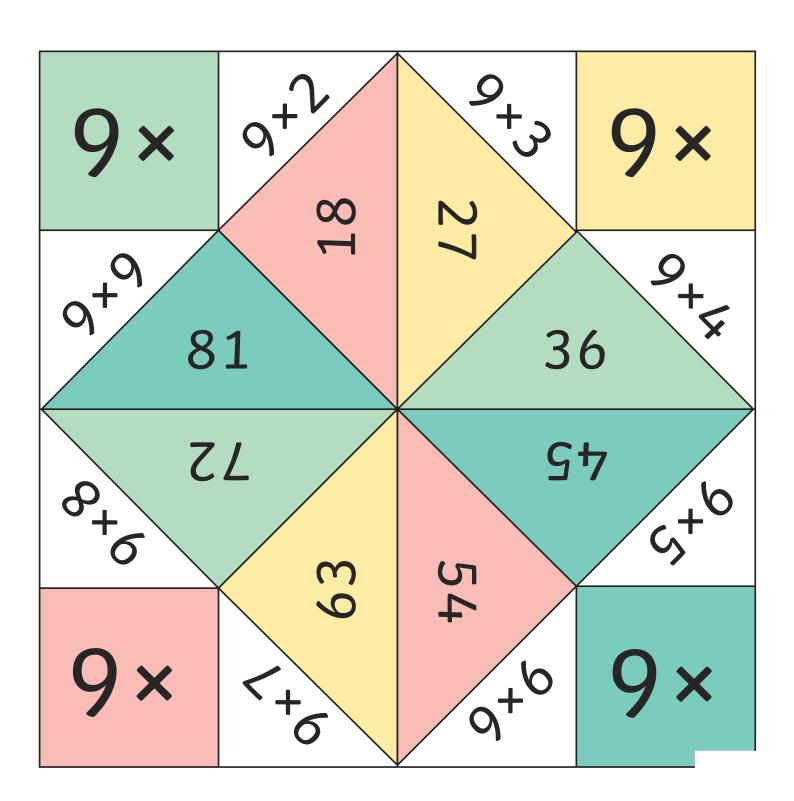


Fold in half from top to bottom. Do not unfold.

 $\widehat{7}$



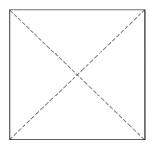






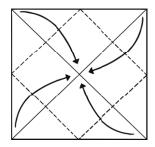
Instructions

1



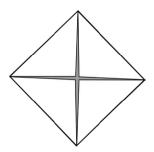
With pictures face down, fold on both diagonal lines. Unfold.

(2)




Fold all four corners to the centre.

3




Turn paper over.

4



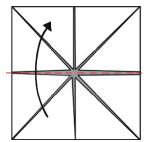
Once again, fold all corners to the centre.

(5)



Fold paper in half and unfold.

(6)

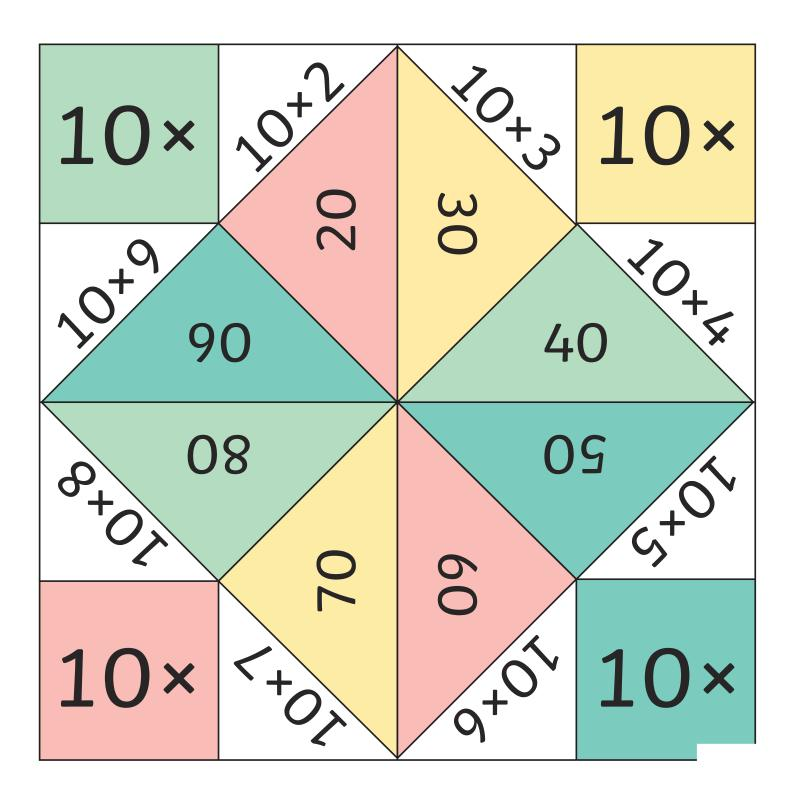


Fold in half from top to bottom. Do not unfold.

 $\widehat{7}$



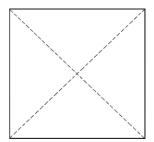






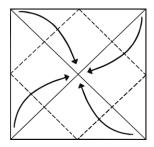
Instructions

1



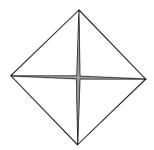
With pictures face down, fold on both diagonal lines. Unfold.

2



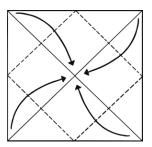
Fold all four corners to the centre.

3



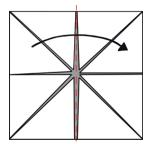
Turn paper over.

4



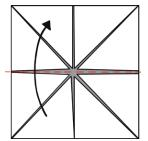
Once again, fold all corners to the centre.

(5)



Fold paper in half and unfold.

(6)

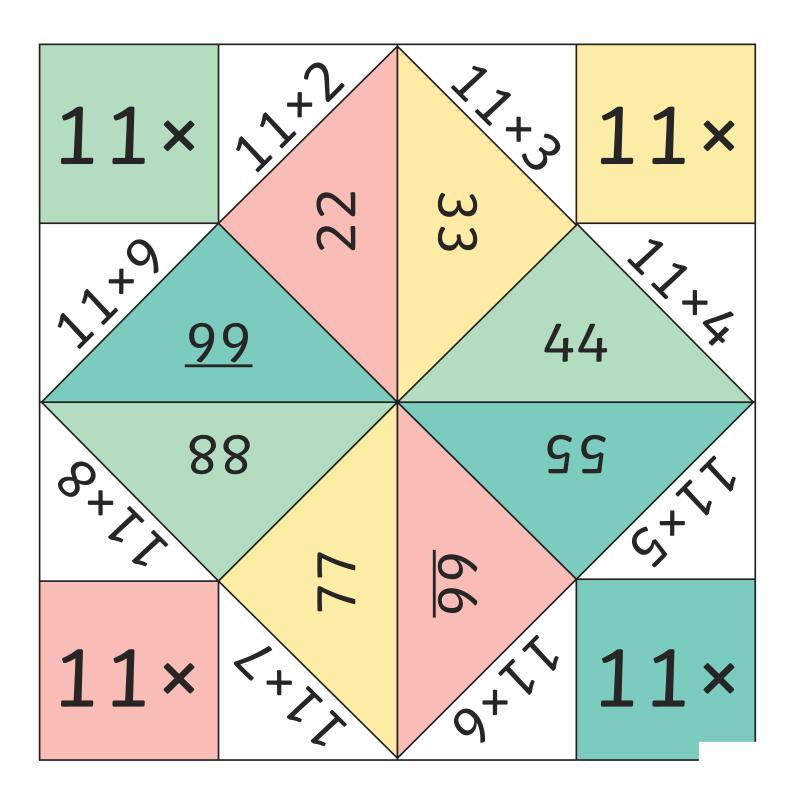


Fold in half from top to bottom. Do not unfold.

 $\widehat{7}$



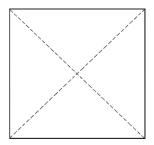






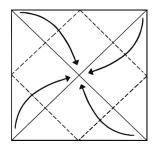
Instructions

1



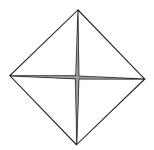
With pictures face down, fold on both diagonal lines. Unfold.

(2)



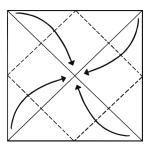
Fold all four corners to the centre.

3



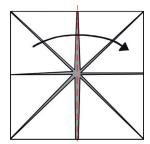
Turn paper over.

4



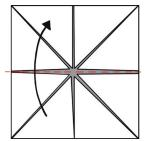
Once again, fold all corners to the centre.

(5)



Fold paper in half and unfold.

(6)



Fold in half from top to bottom. Do not unfold.

 $\widehat{7}$





